Specifications Main unit

Power supply			AC 100-240V, 50Hz/60Hz (Taiwan:110V, 60Hz)				
Power consumption ¹	Maximum power con	sumption	480 W (500 VA)				
	On-mode power	[Normal]	420 W * Operating Temperature: 25 °C (77 °F). Altitude: 700 m (2.297				
	consumption	[Eco]	* Operating Temperature: 25 °C (77 °F), Altitude: 700 m (2,297				
	(Operating mode)	[QUIET]	330 W				
	Standby mode	[Normal]	15 W				
	power consumption	[Eco]	0.5 W				
BTU value	1		Max. 1,640 BTU				
DLP™ chip	Size		16.5 mm [0.65 in] diagonal (16:9 aspect ratio)				
'	Display system		1chip DLP™ projection sysytem				
			2,073,600 (1920 x 1080 pixels)				
Refresh rate Light source			240 Hz Refresh rate varies depending on scanning frequency.				
			Laser diode				
Light output ¹	Operation mode	[Normal]	5,200 lm / 5,400* lm (center)				
Light output	Operation mode	[INOTHIAI]	*Average light-output value of all shipped products measured at center of screen in [NORMAL] Mode.				
		[Eco]	4,100 lm				
		[QUIET]	4,100 lm				
Time until light output	Operation mode	[Normal]	20,000 hours				
declines to 50% ³		[Eco]	24,000 hours				
			20.000 hours				
[QUIET]			3840 x 2160 pixels (with Quad Pixel Drive)				
Contrast ratio ¹			20.000:1 (All White/All Black)				
Contrast ratio			[PICTURE MODE] is set to [DYNAMIC], [OPERATING MODE] is set to [NORMAL], Dynamic Contrast [1].				
Screen size (diagonal)			40-300 in				
Center to corner zone r	atio ¹		90%				
Lens			Manual zoom (throw ratio 1.46-2.93:1), Manual focus F 2.0-3.4, f 21.5-43.0 mm				
Lens shift (From the origin	point of the lens mounter)		Vertical (Max) +71% -48%, Horizontal (Max) +34% -27%				
Installation	point of the fells mounter,	-	Ceiling/floor, front/rear, free 360-degree installation				
Compatible Signal	RGB		Resolution: 640 x 480 to 1920 x 1200				
Compatible Signal	signal input		Dot clock frequency: 162 MHz or less				
	Jighai input		PIAS (Panasonic Intelligent Auto Scanning) system				
	YC _B C _R /YP _B P _R		Resolution: 480p/576p to 1920 x 1080				
	signal input		Dot clock frequency: 148.5 MHz or less				
			The HD/SYNC and VD terminals do not support 3 value SYNC.				
	HDMI		Moving image signal resolution: 480p/576p to 4096 x 2160				
	signal input		Still image signal resolution: 640 x 480 to 1920 x 1200 (non-interlace)				
			Dot clock frequency: 25 MHz to 594 MHz				
	DIGITAL LINK		Moving image signal resolution: 480p/576p to 4096 x 2160				
	signal input		Still image signal resolution: 640 x 480 to 1920 x 1200 (non-interlace) Dot clock frequency: 25 MHz to 297 MHz				
Terminals	COMPUTER IN		D-sub HD 15-pin (female) x 1				
reminais	COMFORENTIN	DCD cianal	0.7 V [p-p] 75 Ω (SYNC ON GREEN: 1.0 V [p-p] 75 Ω)				
		RGB signal	SYNC/HD TTL high impedance, automatic positive/negative polarity compatible				
			VD TTL high impedance, automatic positive/negative polarity compatible				
		YP _B P _R signal	Y: 1.0 V [p-p] including synchronization signal, P_BP_R : 0.7 V [p-p] 75 Ω				
	MONITOR OUT	0	D-sub HD 15-pin (female) x 1				
		RGB signal	0.7 V [p-p] 75 Ω (SYNC ON GREEN: 1.0 V [p-p] 75 Ω)				
		0	SYNC/HD TTL high impedance, automatic positive/negative polarity compatible				
			VD TTL high impedance, automatic positive/negative polarity compatible				
		YPBPR signal	Y: 1.0 V [p-p] including synchronization signal, P_BP_R : 0.7 V [p-p] 75 Ω				
	HDMI 1 IN/HDMI 2 I	N	HDMI 19-pin x 2 Compatible with HDCP 2.3, Deep Color, 4K/60p signal input ⁴ , CEC supported				
		Audio signal	Linear PCM (sampling frequency: 48 kHz/44.1 kHz/32 kHz)				
	AUDIO IN		M3 stereo mini jack x 1 0.5 V [rms], input impedance 22 kΩ or more				
	AUDIO OUT		M3 stereo mini jack x 1 0 V [rms] to 2.0 V [rms] (variable), output impedance 2.2 k Ω or lower				
			The second secon				
	SERIAL IN		D-Sub 9 p x 1				

1-Chip DLP™ Projectors

PT-FRQ50

Terminals	DIGITAL LINK/LAN	RJ-45 x 1					
		for network and DIGITAL LINK connections (HDBaseT™ compliant), 100Base-TX,					
		HDCP 2.3 compatible, Deep Color compatible, 4K/60p signal input ⁸ ,Extron XTP					
	LAN	RJ-45 x 1					
		for network connection, 10Base-T/100Base-TX					
	USB	USB connector (type A) x 1					
		for power supply (DC 5V, maximum 2A),					
		for connecting USB memory and optional Wireless Module AJ-WM50					
Supported Internet P	rotocol version	IPv4, IPv6 ⁹					
Power cord length		3.0 m [118-1/8 in], 2.0 m [78-3/4 in] (for Taiwan)					
Cabinet materials		Molded plastic					
Dimension (W x H x	D)	498 x 168 ⁵ x 492 mm [19-5/8 x 6-5/8 ⁵ x 19-3/8 in]					
Weight ⁶		Approx. 16.1 kg (35.8 lbs)					
Operating noise ¹		35 dB [Normal][Eco] / 28 dB [QUIET]					
Laser Classification	Laser Class	Class 1 (IEC/EN 60825-1:2014)					
		China: Class 3R (IEC60825-1:2007)					
	Risk Group	Risk Group 2 (IEC 62471-5:2015)					
Operating	Operating temperature	0-45 °C (32-113 °F) ⁷					
environment	Operating humidity	10-80% (no condensation)					

Remote control unit

Power supply	3V DC (AAA/R03/LR03 battery x 2)					
Operation range	Approx. 30 m [98 ft 5 in] (when operated directly in front of signal receiver)					
Dimensions (W x H x D)	48 x 145 x 27 mm [1-7/8 x 5-23/32 x 1-1/16 in]					
Weight	Approx. 102 g (3.60 ozs.) including batteries					

Other Applications

Multi Monitoring Control Software (for Windows) Logo Transfer Software (for Windows) Projector Network Setup Software (for Windows)

Supported services of Control via LAN

Art-net

PJLink™ (class 2)

Crestron Connected™ V2

Crestron XiO CloudTM *Main version of the firmware must be 3.00 or higher.

AMX Device Discovery

Supplied accessories

Wireless remote control unit (x 1)

Power cord with secure lock (x 1) (x 2 for Europe/ASIA models) Batteries for remote control (AAA/R03 or AAA/LR03 battery x 2)

Optional accessories

ET-PKD120H (for high ceiling) Ceiling Mount Bracket

ET-PKD120S (for low ceiling)

Projector Mount Bracket ET-PKD130B

DIGITAL LINK Switcher ET-YFB200G *Not compatible with 4K signal input. Digital Interface Box ET-YFB100G *Not compatible with 4K signal input.

Early Warning Software ET-SWA100 Series *The suffix of the Model No. differs according to the license type.

Wireless module AJ-WM50 Series *The suffix at the end of the model number is omitted. Operating temperature: 0-40 °C (32-104 °F).

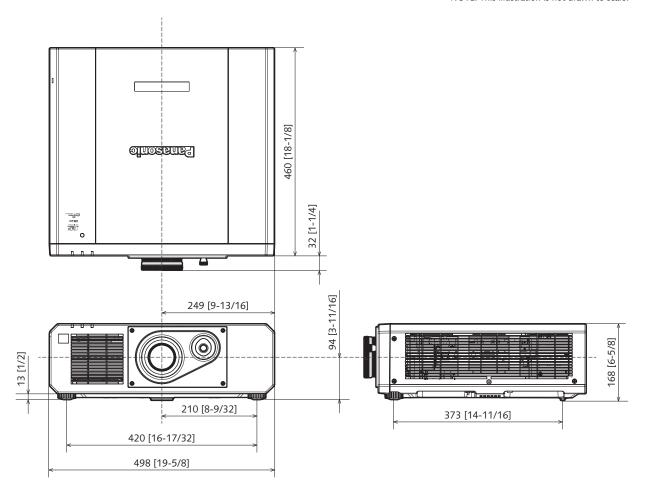
Product availability may vary by country or region.

- Measurement, measuring conditions, and method of notation all comply with ISO/IEC 21118: 2020 international standards
 When using a signal other than 120 Hz/240 Hz, this resolution cannot be displayed.
 Around this time, light output will have decreased by approximately 50%. IEC62087: 2008 Broadcast contents, NORMAL Mode, Dynamic Contrast [2], under conditions with 30 °C (86 °F), 700 m (2,297 ft) above sea level, and 0.15 mg/m³ of particulate matter. Estimated time until light output declines to 50% varies depending on environment.
 44/K60 signals are converted to the projector's resolution upon projection. Supported terminals: DIGITAL LINK/HDMI®.
 With legs at shortest position.
 Average value. May differ depending on the actual unit.
 When using the projector at an altitude lower than 2,700 m (8,858 ft) above sea level, and the operating environment temperature becomes 29 °C (84 °F) or higher, the light output may be reduced to protect the projector.
 When using the projector at an altitude between 2,700 m (8,858 ft) and 4,200 m (13,780 ft), and the operating environment temperature becomes 25 °C (77 °F) or higher, the light output may be reduced to protect the projector's resolution, supports YP®Pa 4:2:0 format only.

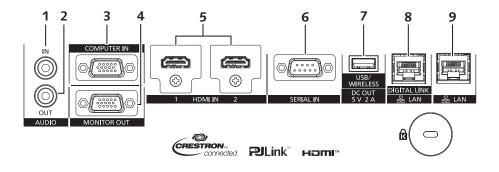
 Aki/60 signal input is converted to projector's resolution, supports YP®Pa 4:2:0 format only.
 Main version of the firmware must be 3.00 or higher. Optional wireless module AJ-WM50 only supports IPv4

Dimensions

unit : mm [inch] NOTE: This illustration is not drawn to scale.



Terminals




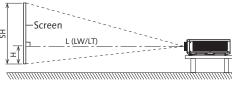
1	AUDIO IN	6	SERIAL IN
2	AUDIO OUT	7	USB (DC OUT)
3	COMPUTER IN	8	DIGITAL LINK/LAN
4	MONITOR OUT	9	LAN
5	HDMI 1 IN/HDMI 2 IN		

Projected image and throw distance

Install the projector referring to the projected image size and projection distance. Image size and image position can be adjusted in accordance with the screen size and screen position.

• Following illustration is prepared on the assumption that the projected image size and position have been aligned to fit full in the screen.





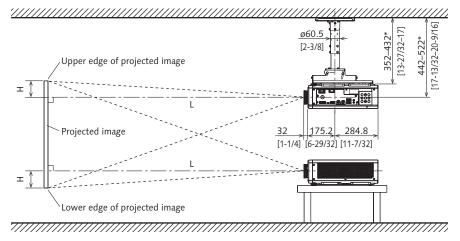
L (LW/LT) ¹	Projection distance
SH	Projected image height
SW	Projected image width
Н	Distance from the lens center to the bottom edge of the projected image
SD	Projected image size

1 LW : Minimum projection distance LT : Maximum projection distance



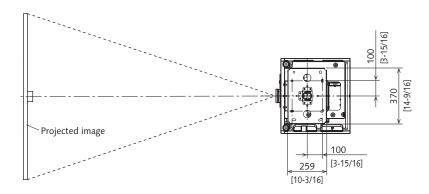
Standard setting-up position

Illustrations show the projector installed using optional ceiling mount bracket ET-PKD120H, optional bracket assembly ET-PKD130B.



unit : mm [inch] NOTE: This illustration is not drawn to scale.

* Adjustable in 40 mm [1-9/16 in] steps.

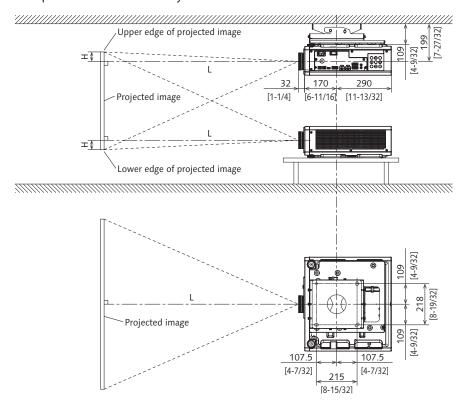


Caution

- $\bullet\,$ All construction work should be done by a qualified technician.
- When mounting to the ceiling, use the special mounting bracket.
 Furthermore, in order to prevent it from falling down from the ceiling, use the supplied wire on the mounting bracket.

Standard setting-up position

Illustrations show the projector installed using optional ceiling mount bracket ET-PKD120S, optional bracket assembly ET-PKD130B.



unit : mm [inch] NOTE: This illustration is not drawn to scale.

- All construction work should be done by a qualified technician.
 When mounting to the ceiling, use the special mounting bracket.
 Furthermore, in order to prevent it from falling down from the ceiling, use the supplied wire on the mounting bracket.

Projection distance

A ±5% error in listed projection distances may occur.

When [SCREEN ADJUSTMENT] is used, distance is corrected to become smaller than the specified image size.

Unit: meters

Drainstad imaga siza		Aspect rat	io 16:9		Aspect rati	o 16:10	Aspect ratio 4:3			
Projected image size	Projection of	distance (L)		Projection (distance (L)		Projection (distance (L)		
Diagonal (SD) inches / m	Min. (LW)	Max. (LT)	Height position (H)	Min. (LW)	Max. (LT)	Height position (H)	Min. (LW)	Max. (LT)	Height position (H)	
40 / 1.02	1.26	2.57	-0.10 - 0.49	1.36	2.78	-0.11 - 0.49	1.55	3.15	-0.13 - 0.60	
50 / 1.27	1.59	3.22	-0.13 - 0.61	1.72	3.49	-0.14 - 0.61	1.95	3.95	-0.16 - 0.75	
60 / 1.52	1.91	3.88	-0.16 - 0.73	2.07	4.19	-0.17 - 0.73	2.35	4.75	-0.19 - 0.90	
70 / 1.78	2.24	4.53	-0.18 - 0.85	2.43	4.90	-0.20 - 0.85	2.75	5.55	-0.22 - 1.05	
80 / 2.03	2.57	5.18	-0.21 - 0.98	2.78	5.60	-0.23 - 0.98	3.16	6.35	-0.26 - 1.19	
90 / 2.29	2.90	5.83	-0.24 - 1.10	3.14	6.31	-0.25 - 1.10	3.56	7.15	-0.29 - 1.34	
100 / 2.54	3.22	6.49	-0.26 - 1.22	3.49	7.02	-0.28 - 1.22	3.96	7.95	-0.32 - 1.49	
120 / 3.05	3.88	7.79	-0.31 - 1.46	4.20	8.43	-0.34 - 1.46	4.76	9.54	-0.38 - 1.79	
150 / 3.81	4.86	9.75	-0.39 - 1.83	5.26	10.54	-0.42 - 1.83	5.96	11.94	-0.48 - 2.24	
200 / 5.08	6.50	13.01	-0.52 - 2.44	7.03	14.07	-0.57 - 2.44	7.97	15.93	-0.64 - 2.99	
250 / 6.35	8.14	16.28	-0.65 - 3.05	8.81	17.60	-0.71 - 3.05	9.98	19.93	-0.80 - 3.73	
300 / 7.62	9.78	19.54	-0.78 - 3.66	10.58	21.13	-0.85 - 3.66	11.98	23.92	-0.96 - 4.48	

Unit: feet

Drojected image size		Aspect rat	io 16:9 Aspect ratio 16:10					Aspect ratio 4:3			
Projected image size	Projection of	distance (L)		Projection distance (L)			Projection (distance (L)			
Diagonal (SD) inches / m	Min. (LW)	Max. (LT)	Height position (H)	Min. (LW)	Max. (LT)	Height position (H)	Min. (LW)	Max. (LT)	Height position (H)		
40 / 1.02	4.13	8.43	-0.33 - 1.61	4.46	9.12	-0.36 - 1.61	5.09	10.33	-0.43 - 1.97		
50 / 1.27	5.22	10.56	-0.43 - 2.00	5.64	11.45	-0.46 - 2.00	6.40	12.96	-0.52 - 2.46		
60 / 1.52	6.27	12.73	-0.52 - 2.39	6.79	13.75	-0.56 - 2.39	7.71	15.58	-0.62 - 2.95		
70 / 1.78	7.35	14.86	-0.59 - 2.79	7.97	16.08	-0.66 - 2.79	9.02	18.21	-0.72 - 3.44		
80 / 2.03	8.43	16.99	-0.69 - 3.22	9.12	18.37	-0.75 - 3.22	10.37	20.83	-0.85 - 3.90		
90 / 2.29	9.51	19.13	-0.79 - 3.61	10.30	20.70	-0.82 - 3.61	11.68	23.46	-0.95 - 4.40		
100 / 2.54	10.56	21.29	-0.85 - 4.00	11.45	23.03	-0.92 - 4.00	12.99	26.08	-1.05 - 4.89		
120 / 3.05	12.73	25.56	-1.02 - 4.79	13.78	27.66	-1.12 - 4.79	15.62	31.30	-1.25 - 5.87		
150 / 3.81	15.94	31.99	-1.28 - 6.00	17.26	34.58	-1.38 - 6.00	19.55	39.17	-1.57 - 7.35		
200 / 5.08	21.33	42.68	-1.71 - 8.01	23.06	46.16	-1.87 - 8.01	26.15	52.26	-2.10 - 9.81		
250 / 6.35	26.71	53.41	-2.13 - 10.01	28.90	57.74	-2.33 - 10.01	32.74	65.39	-2.62 - 12.24		
300 / 7.62	32.09	64.11	-2.56 - 12.01	34.71	69.32	-2.79 - 12.01	39.30	78.48	-3.15 - 14.70		

Calculation of the projection distance

To use a projected image size not listed in this manual, check the projected image size SD (m) and use the respective formula to calculate the value.

The unit of all the formulae is m. (Values obtained by the following calculation formulae contain a slight error.)

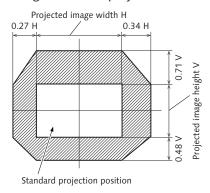
When calculating the value using image size designation (value in inches), multiply the value in inches by 0.0254 and substitute it into SD in the formula.

	Aspect ratio 16:9	Aspect ratio 16:10	Aspect ratio 4:3
Projected image size Height (SH)	= SD x 0.490	= SD x 0.530	= SD x 0.6
Projected image size Width (SW)	= SD x 0.872	= SD x 0.848	= SD x 0.8
Minimum projection distance (LW)	= 1.2906 x SD - 0.0534	= 1.3952 x SD - 0.0534	= 1.5795 x SD - 0.0534
Maximum projection distance (LT)	= 2.5693 x SD - 0.0398	= 2.7776 x SD - 0.0398	= 3.1444 x SD - 0.0398

Adjustment range by the lens position shift (optical shift)

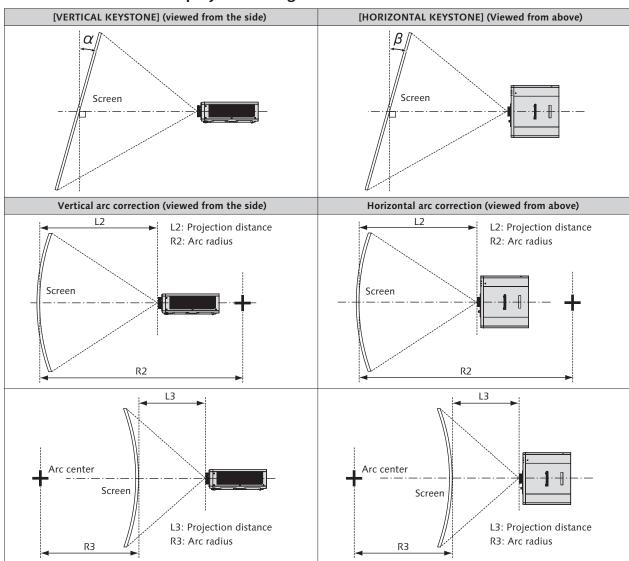
Based on the standard projection position using the optical axis shift function, the projection position can be adjusted in the range shown in the following figure.

Following figure shows the adjustment range when the projector is installed on the floor.



 Optimal image can be achieved by installing the projector squarely in front of the screen and adjusting the lens shift lever to center.

[SCREEN ADJUSTMENT] projection range



Only [KEYSTONE] used			[KEYSTONE] and [CU	Only [CURVED] used			
Vertical keystone	Horizontal keystone	Vertical keystone	Horizontal keystone	Min. value of	Min. value of	Min. value of	Min. value of
correction angle α (°)	correction angle β (°)	correction angle α (°)	correction angle β (°)	R2/L2	R3/L3	R2/L2	R3/L3
±40	±20	±20	±15	0.9	1.7	0.5	1.0

When [SCREEN ADJUSTMENT] is used, the focus of the entire screen may be lost as correction increases.

Male the second constant includes a screen with a second of a second of the second of the

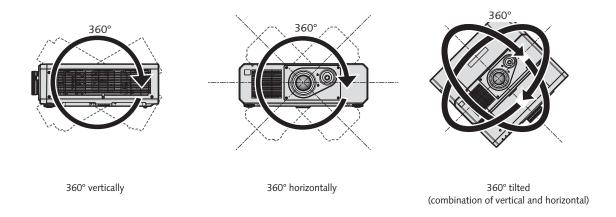
Make the curved screen a circular arc shape with one part of a perfect circle removed.

1-Chip DLP™ Projectors

Installable angle

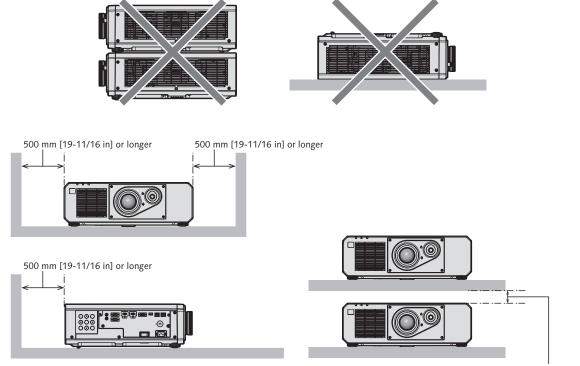
Install the projector at an angle within the range shown below.

Projection in all 360° direction



Cautions when setting up the projector

- Do not stack projectors on top of each other.
- Do not use the projector supporting it by the top.
- Do not block the intake and exhaust vents of the projector.
- Prevent hot and cool air from the air conditioning system to blow directly to the intake and exhaust vents of the projector.



100 mm [3-15/16 in] or longer

Do not install the projector in a confined space.
 When installing the projector in a confined space, provide air conditioning or ventilation separately.
 Exhaust heat may accumulate when the ventilation is not enough, triggering the protection circuit of the projector.

List of compatible signals

The following table specifies the image signals that the projector can project. This projector supports the signal with ✓ in the compatible signal column.

• The content of the signal type column is as follows.

-V: Video signal -C: Computer signal

gnal	Signal name	Resolution	Scanning freq.		Dot clock	Compatible signal			
ype	(SIGNAL FORMAT)	(Dots)	Horizontal (kHz)	Vertical (Hz)	freq. (MHz)	COMPUTER	HDMI	DIGITAL LINE	
	480/60p	720 x 480	31.5	59.9	27.0	✓	✓	✓	
	576/50p	720 x 576	31.3	50.0	27.0	✓	✓	✓	
	720/60p	1280 x 720	45.0	60.0 ¹	74.3	✓	✓	✓	
	720/50p	1280 x 720	37.5	50.0	74.3	✓	√	√	
	1080/60i	1920 x 1080i	33.8	60.0 ¹	74.3	✓	√	√	
	1080/50i	1920 x 1080i	28.1	50.0	74.3	✓	√	√	
	1080/24p	1920 x 1080	27.0	24.0 ¹	74.3	✓	√	√	
	1080/24sF	1920 x 1080i	27.0	48.0 ¹	74.3	✓	√	√	
	1080/25p	1920 x 1080	28.1	25.0	74.3	√	√	√	
	1080/30p	1920 x 1080	33.8	30.0 ¹	74.3	√	√	√	
	1080/60p	1920 x 1080	67.5	60.0 ¹	148.5	√	√	/	
	1080/50p	1920 x 1080	56.3	50.0	148.5	✓	√	<i></i>	
	1080/120p	1920 x 1080	135.0	120.0¹	297.0	_	✓	<i>'</i>	
V	3840 x 2160/24p	3840 x 2160	54.0	24.0¹	297.0	_		1	
•	3840 x 2160/25p	3840 x 2160	56.3	25.0	297.0	_	√	√	
	3840 x 2160/23p	3840 x 2160	67.5	30.0 ¹	297.0		✓	V	
	3840 X 2 100/30p	3840 x 2160	135.0	60.0 ¹	297.0	_	√ ²	√ ²	
	3840 x 2160/60p	3840 x 2160	135.0	60.0 ¹	594.0		✓	-	
						_	✓ ²		
	3840 x 2160/50p	3840 x 2160	112.5	50.0	297.0			•	
	4006 2460/24-	3840 x 2160	112.5	50.0	594.0	_	√		
	4096 x 2160/24p	4096 x 2160	54.0	24.01	297.0	-	√	/	
	4096 x 2160/25p	4096 x 2160	56.3	25.0	297.0	-	√	/	
	4096 x 2160/30p	4096 x 2160	67.5	30.0¹	297.0	-	√	√	
	4096 x 2160/60p	4096 x 2160	135.0	60.0 ¹	297.0	-	√ ²	√ ²	
		4096 x 2160	135.0	60.0 ¹	594.0	-	√		
	4096 x 2160/50p	4096 x 2160	112.5	50.0	297.0	-	√ ²	√ ²	
	1030 X 2 100/30p	4096 x 2160	112.5	50.0	594.0	-	✓	-	
	640 x 480/60	640 x 480	31.5	59.9	25.2	✓	✓	√	
	1024 x 768/50	1024 x 768	39.6	50.0	51.9	✓	✓	√	
	1024 x 768/60	1024 x 768	48.4	60.0	65.0	✓	✓	✓	
	1280 x 800/50	1280 x 800	41.3	50.0	68.0	✓	✓	✓	
	1280 x 800/60	1280 x 800	49.7	59.8	83.5	✓	✓	✓	
	1280 x 1024/50	1280 x 1024	52.4	50.0	88.0	✓	✓	√	
	1280 x 1024/60	1280 x 1024	64.0	60.0	108.0	✓	√	√	
	1366 x 768/50	1366 x 768	39.6	49.9	69.0	✓	√	√	
	1366 x 768/60	1366 x 768	47.7	59.8	85.5	✓	√	√	
	1400 x 1050/50	1400 x 1050	54.1	50.0	99.9	√	√	√	
	1400 x 1050/60	1400 x 1050	65.2	60.0	122.6	√	√	1	
	1440 x 900/50	1440 x 900	46.3	49.9	86.8	√ ·	√	√ ·	
	1440 x 900/60	1440 x 900	55.9	59.9	106.5	√ ·	✓	<i></i>	
C	1600 x 900/50	1600 x 900	46.4	49.9	96.5	√	√	1	
	1600 x 900/60	1600 x 900	55.9	60.0	119.0	√	✓	/	
	1600 x 900/60 1600 x 1200/50	1600 x 1200	61.8	49.9	131.5	√	✓	V	
	1600 x 1200/50	1600 x 1200	75.0	60.0	162.0	√	✓	V	
	1680 x 1050/50	1680 x 1050	54.1	50.0	119.5	√	✓	√	
					146.3	√	✓	√	
	1680 x 1050/60	1680 x 1050	65.3	60.0					
	1920 x 1080/240	1920 x 1080	291.6	240.0	583.2	-	√		
	1920 x 1200/50	1920 x 1200	61.8	49.9	158.3	√	√	/	
	1920 x 1200/60RB	1920 x 1200³	74.0	60.0	154.0	√	√	/	
	2560 x 1080/60	2560 x 1080 ⁴	66.7	60.0	176.0	_	√	/	
	2560 x 1600/50	2560 x 1600	82.4	50.0	286.0	-	√	\ \ \	
	2560 x 1600/60	2560 x 1600 ³	98.7	60.0	268.5	_			

¹ The signal with 1/1.001x vertical scanning frequency is also supported. 2 YP_BP_R 4:2:0 format only 3 VESA CVT-RB (Reduced Blanking)-compliant

Note

- A signal with a different resolution is converted to the number of display dots. The number of display dots is as follows. 3840 x 2160 However, when the input signal is 1080/120p or 1920 x 1080/240, the number of display dots is as follows. 1920 x 1080
- The "i" at the end of the resolution indicates an interlaced signal.
- When interlaced signals are connected, flickering may occur on the projected image.
- When the DIGITAL LINK connection is made with the long-reach communication method, the signal that the projector can receive is up to 1080/60p (1920 x 1080 dots, dot clock frequency 148.5 MHz).
- Even if it is the signal listed in the list of compatible signals, it may not be displayed by the projector if the image signal is recorded in a special format.
- Horizontal shift and zoom cannot be used when using the following 4K YUV420 signals.
 3840x2160/60p YUV420 3840x2160/50p YUV420 4096x2160/60p YUV420 4096x2160/50p YUV420

⁴ Main version of the firmware must be 3.00 or higher.

List of Plug and play compatible signals

The following table specifies the image signals compatible with plug and play.

Signal with \checkmark in the plug and play compatible signal column is the signal described in the EDID (extended display identification data) of the projector. For the signal without \checkmark in the plug and play compatible signal column, the resolution may not be selected on the computer even if the projector is supporting it.

		Scanning freq.			Plug and play compatible signal						
Signal name	Resolution (Dots)			Dot clock freq.	HDMI DIGITAL LINK						
(SIGNAL FORMAT)		Horizontal (kHz)	Vertical (Hz)	(MHz)	COMPUTER	4K/60p/HDR 4K/60p/SDR	4K/30p	2K	4K/60p	4K/30p/HDR 4K/30p/SDR	2K
480/60p	720 x 480	31.5	59.9	27.0	-	√	✓	✓	√	√	✓
576/50p	720 x 576	31.3	50.0	27.0	_	✓	✓	✓	✓	√	✓
720/60p	1280 x 720	45.0	60.0	74.3	_	✓	✓	✓	✓	√	✓
720/50p	1280 x 720	37.5	50.0	74.3	_	✓	✓	√	√	√	√
1080/60i	1920 x 1080i	33.8	60.0	74.3	_	✓	✓	√	√	√	√
1080/50i	1920 x 1080i	28.1	50.0	74.3	_	✓	✓	√	√	√	√
1080/24p	1920 x 1080	27.0	24.0	74.3	_	✓	✓	✓	√	√	✓
1080/24sF	1920 x 1080i	27.0	48.0	74.3	_	-	-	_	_	-	-
1080/25p	1920 x 1080	28.1	25.0	74.3	_	√	✓	✓	√	√	✓
1080/30p	1920 x 1080	33.8	30.0	74.3	_	√	✓	√	√	√	√
1080/60p	1920 x 1080	67.5	60.0	148.5	_	√	✓	√	√	√	√
1080/50p	1920 x 1080	56.3	50.0	148.5	_	√	✓	√	√	√	✓
1080/120p	1920 x 1080	135.0	120.0	297.0	-	√	√	_	√	√	_
3840 x 2160/24p	3840 x 2160	54.0	24.0	297.0	_	√	√	_	√	1	_
3840 x 2160/25p	3840 x 2160	56.3	25.0	297.0	_	√	√	_	V	√	_
3840 x 2160/30p	3840 x 2160	67.5	30.0	297.0	_	√	√	_		/	_
,	3840 x 2160	135.0	60.0	297.0	_	√ ¹	_	_	√ 1	_	
3840 x 2160/60p	3840 x 2160	135.0	60.0	594.0	_	√	_		_	_	
	3840 x 2160	112.5	50.0	297.0	_	√ 1	_		√ ¹	_	
3840 x 2160/50p	3840 x 2160	112.5	50.0	594.0	_	<i>'</i>	_		<u> </u>	_	
4096 x 2160/24p	4096 x 2160	54.0	24.0	297.0	_	√	√	_		/	
4096 x 2160/25p	4096 x 2160	56.3	25.0	297.0	_	1	1		1	1	
4096 x 2160/30p	4096 x 2160	67.5	30.0	297.0	_	/	√		V	/	
4020 X 2 100/30p	4096 x 2160	135.0	60.0	297.0	_	√ 1	_		√ 1	_	
4096 x 2160/60p	4096 x 2160	135.0	60.0	594.0	_	/	_		_	_	
	4096 x 2160	112.5	50.0	297.0	_	√ 1	_		√ 1	_	
4096 x 2160/50p	4096 x 2160	112.5	50.0	594.0	_	√	_		_	_	
640 x 480/60	640 x 480	31.5	59.9	25.2		√				<i>-</i>	
1024 x 768/50	1024 x 768	39.6	50.0	51.9	_	_	_	_	_	_	_
1024 x 768/60	1024 x 768	48.4	60.0	65.0						<i>-</i>	
1280 x 800/50	1280 x 800	41.3	50.0	68.0	_	_	_	_	_	_	
		49.7		83.5	_						
1280 x 800/60	1280 x 800 1280 x 1024	52.4	59.8 50.0	88.0	_	_	_		_	_	
1280 x 1024/50				+	_						
1280 x 1024/60	1280 x 1024	64.0	60.0	108.0		_	_		_	-	
1366 x 768/50	1366 x 768	39.6	49.9	69.0	_	_	_		_	-	
1366 x 768/60	1366 x 768	47.7	59.8	85.5	_	_	_		_	-	
1400 x 1050/50	1400 x 1050	54.1	50.0	99.9	_		_			-	
1400 x 1050/60	1400 x 1050	65.2	60.0	122.6	√	√	√	✓	√	√	√
1440 x 900/50	1440 x 900	46.3	49.9	86.8	_	_	-		_	-	
1440 x 900/60	1440 x 900	55.9	59.9	106.5	_	_	-		_	_	
1600 x 900/50	1600 x 900	46.4	49.9	96.5	-	_	-		-	-	
1600 x 900/60	1600 x 900	55.9	60.0	119.0	✓	√	✓	✓	√	√	√
1600 x 1200/50	1600 x 1200	61.8	49.9	131.5	-		-			-	
1600 x 1200/60	1600 x 1200	75.0	60.0	162.0	√	√	√	√	√	√	✓
1680 x 1050/50	1680 x 1050	54.1	50.0	119.5	-	_	-	-	_	_	_
1680 x 1050/60	1680 x 1050	65.3	60.0	146.3	-	_	_		_	_	
1920 x 1080/240	1920 x 1080	291.6	240.0	583.2	-	√	-	_	_	_	_
1920 x 1200/50	1920 x 1200	61.8	49.9	158.3	_	_	-		_	-	
1920 x 1200/60RB	1920 x 1200 ²	74.0	60.0	154.0	✓	✓	✓	✓	✓	✓	✓
2560 x 1080/60	2560 x 1080 ³	66.7	60.0	176.0	-	✓	✓		✓	√	
2560 x 1600/50	2560 x 1600	82.4	50.0	286.0	_	_	_	_	_	_	-
2560 x 1600/60	2560 x 1600 ²	98.7	60.0	268.5	_	_	-	_	_	_	_
3440 x 1440/60	3440 x 1440 ³	88.9	60.0	312.8	-	✓	-	-	_	-	_

- $\bullet\,$ The "i" at the end of the resolution indicates an interlaced signal.
- When interlaced signals are connected, flickering may occur on the projected image.

¹ YP_BP_R 4:2:0 format only 2 VESA CVT-RB (Reduced Blanking)-compliant 3 Main version of the firmware must be 3.00 or higher.