Zoom Lens

ET-D75LE6

This zoom lens is designed for use with Panasonic's applicable projectors. The lens makes it possible to vary the projection distance by changing the focal distance.

NOTE: Please use the lens only on the specified Panasonic projector.

Specifications

F value: 2.5

Focal distance (f): 19.63 - 23.54 mm

Throw ratio: 0.991 - 1.18:1 4K+

WUXGA/Full HD 0.924 - 1.10:1 SXGA+ 0.924 - 1.10:11.03 - 1.22:1 **WXGA**

Dimensions (W \times H \times D): $160 \times 160 \times 356.5$ mm (6-5/16 × 6-5/16 × 14-1/32 inches)

Weight: Approximately 8.7 kg* (19.2 lbs*)

Applicable projector [Group A]

PT-DZ21K/DZ21K2/DS20K/DS20K2/DW17K/DW17K2/DZ16K/DZ16K2

[Group B]

PT-DZ13K/DS12K/DW11K/DZ10K/DZ8700/DZ110K/DS8500/DS1100K/DW8300/DW90K

[Group C]

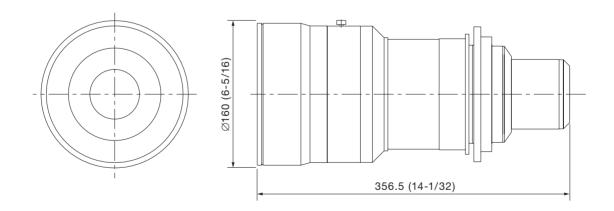
PT-RZ12K/RS11K PT-RQ13K [Group D] PT-RZ21K/RS20K PT-RQ22K [Group E]

PT-RZ31K/RS30K PT-RQ32K

PT-RQ35K/RZ34K/RZ16K *For details, see the spec file of the individual projector.

*Average value. May differ depending on the actual unit. The throw ratio is an approximate value calculated by dividing the screen width by the projection distance.

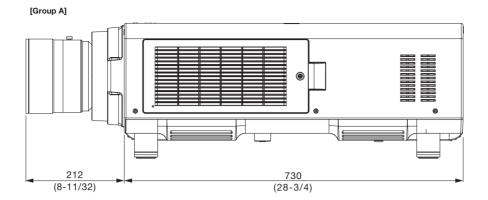
Dimensions



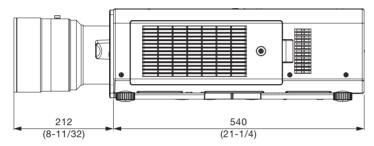
unit : mm (inch) NOTE: This illustration is not drawn to scale.

NOTE: Please read the projector's instruction manual for throw distances. Weights and dimensions shown are approximate. Specifications subject to change without notice.

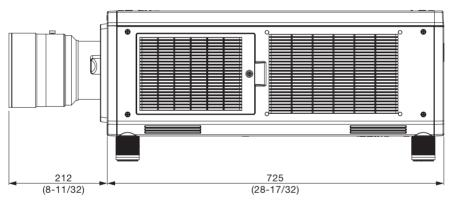
Zoom Lens



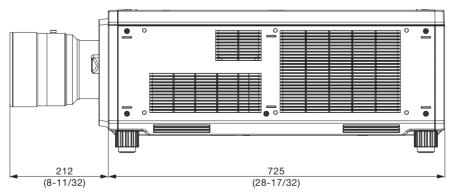
[Group B]



[Group C]

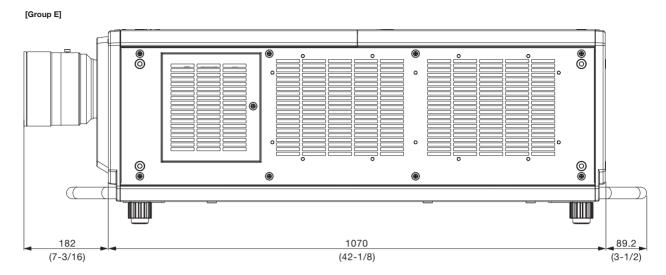


[Group D]



unit : mm (inch) NOTE: This illustration is not drawn to scale.

NOTE: Please read the projector's instruction manual for throw distances. Weights and dimensions shown are approximate. Specifications subject to change without notice.



unit : mm (inch) NOTE: This illustration is not drawn to scale.

NOTE: Please read the projector's instruction manual for throw distances.

Weights and dimensions shown are approximate. Specifications subject to change without notice.