Zoom Lens

ET-**D75LE10**

This zoom lens is designed for use with Panasonic's applicable projectors. The lens makes it possible to vary the projection distance by changing the focal distance.

NOTE: Please use the lens only on the specified Panasonic projector.

Specifications

F value: 2.5

Focal distance (f): 27.4-35.4 mm

Throw ratio: 1.39 - 1.79:1 4K+ WUXGA/Full HD 1.30 - 16.7:1

SXGA+ 1.41 - 1.81:1 1.44 - 1.85:1 **WXGA**

150 \times 150 \times 269 mm (5-29/32 \times 5-29/32 \times 10-19/32 inches) Dimensions (W \times H \times D):

Weight: Approximately 6.1 kg* (13.4 lbs*)

Applicable projector [Group A]

PT-DZ21K/DZ21K2/DS20K/DS20K2/DW17K/DW17K2/DZ16K/DZ16K2

[Group B]

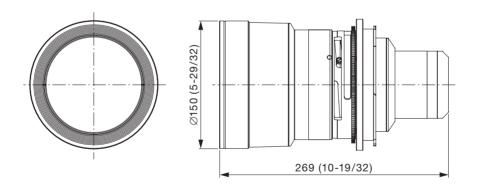
PT-DZ13K/DS12K/DW11K/DZ10K/DZ8700/DZ110K/DS8500/DS1100K/DW8300/DW90K

[Group C]

PT-RZ12K/RS11K PT-RQ13K [Group D] PT-RZ21K/RS20K PT-RQ22K [Group E] PT-RZ31K/RS30K PT-RQ32K

*Average value. May differ depending on the actual unit. The throw ratio is an approximate value calculated by dividing the screen width by the projection distance.

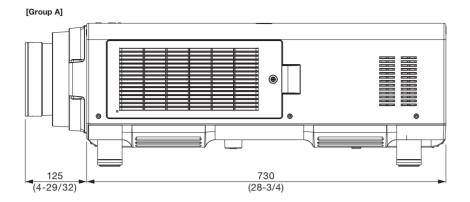
Dimensions



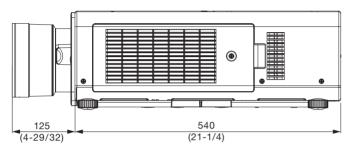
unit : mm (inch) NOTE: This illustration is not drawn to scale.

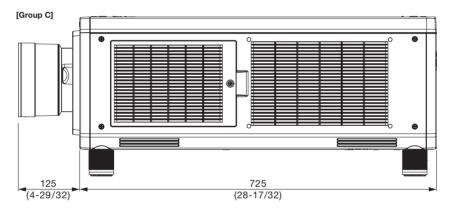
NOTE: Please read the projector's instruction manual for throw distances. Weights and dimensions shown are approximate. Specifications subject to change without notice.

Zoom Lens

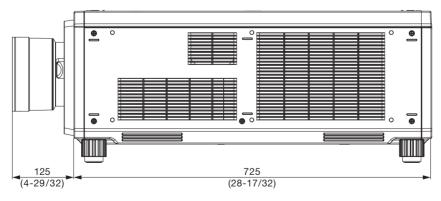


[Group B]





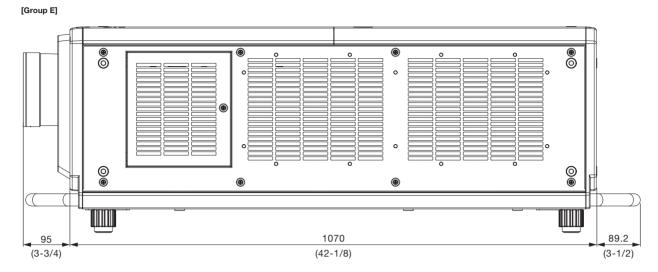
[Group D]



unit : mm (inch) NOTE: This illustration is not drawn to scale.

NOTE: Please read the projector's instruction manual for throw distances. Weights and dimensions shown are approximate. Specifications subject to change without notice.

ET-D75LE10



unit : mm (inch) NOTE: This illustration is not drawn to scale.

NOTE: Please read the projector's instruction manual for throw distances.

Weights and dimensions shown are approximate. Specifications subject to change without notice.